

A stunning flush hearth smooth-face design combines with exceptional performance to complement any décor. The expansive ceramic glass viewing area with dramatic yellow flames makes the DRT63ST the perfect fit for your home.



FEATURED DRT63ST shown with Black Reflective Porcelain liners and Aged Oak Log Set

EXCLUSIVE FEATURES

- Available in a 40" See Through model. Configurable as indoor/indoor or indoor/outdoor applications.
- 4 Gas controls are conveniently hidden to the side of the fireplace opening for easy installation and finishing
- Electronic ignition with battery backup to provide continued operation in the event of a power outage
- Exclusive burner design to generate amazing flame and glowing logs
- √ Six flame settings with up to a 33% turn-down for precise heat control
- Up to 70% industry leading AFUE
- Smooth-face design features ceramic glass for optimum heat transfer and a protective screen*
- Premium, high definition aged oak ceramic fiber log set with beautiful glowing ceramic ember bed
- Heavy duty log grate
- Interior liner selections consists of two-piece black reflective porcelain or ceramic fiber
- ∮ Full function remote control (T-stat, flame, IPI/CPI)
- Available in dedicated power-vent models (Natural Gas only)
- Optional outdoor window kit, tested and listed to ASTM commercial window standard for air infiltration, water resistance, structural integrity and thermal resistance (U-Value/CRF)
- 4 20 year Limited warranty

^{*}All applicable models comply with ANSI Z21.50/88 barrier requirements.



FEATURED DRT63ST and its impressively large flame presentation

INTERIOR

(Required)

Choose from Black Reflective Porcelain or different ceramic fiber liners to complement your décor.



Black Reflective Porcelain



Buff Herringbone



Buff Rustic

OUTDOOR KIT OPTIONS

(One required for indoor/outdoor application)



Light Tinted



Dark Tinted

ANDIRON OPTIONS

(Optional)



Classic Style



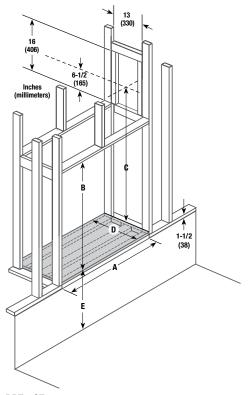
Mission Style

Total Comfort Control

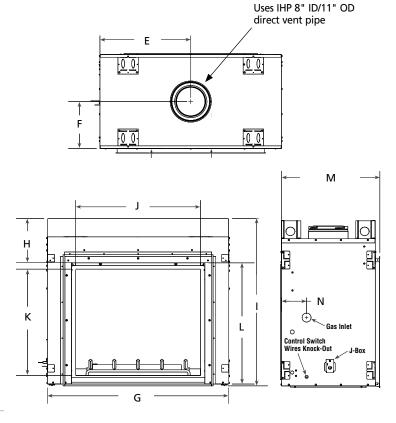


Proflame II Remote included

APPLIANCE SPECIFICATIONS



	DRT63ST
Α	52-1/16"
В	47-5/16"
С	75-1/2"
D	26-5/16"
Е	6" (Pedestal for outdoor applications only)



	DRT63ST
Е	25-9/32"
F	13-3/32"
G	50-1/2"
Н	12-5/16"
I	46-19/32"
J	34-3/4"
K	29-19/32"
L	33-3/4"
М	27-7/16"
N	7"

On the Cover: DRT63ST shown with Buff Rustic ceramic liners and Aged Oak Log set

IMPORTANT NOTES:

As with any fireplace, this appliance is extremely hot during operation. Read and understand all operating instructions before using this appliance. For further information, consult your dealer.

Local conditions, such as elevation, wind, vent configuration and choice of fuel will affect overall appearance of the fire and heating performance. Performance can also vary with home design and insulation, climate, condition and type of fuel used, appliance location, burn rate, accessories chosen, chimney installation and how the appliance is operated.

 $Diagrams, illustrations\ and\ photographs\ are\ not\ to\ scale-consult\ installation\ instructions.\ Product\ designs,$ materials, dimensions, specifications, colors and prices are subject to change or discontinuance without notice.

FIREDI ACE E	FEICIENCIES	Listed to ANSI 721 88 as a gas firenlace heater

MODEL	FUEL	BTU/HR	AFUE**	ENERGUIDE*
DRT63S	NG	40,000-60,000	68%	67%
DRT63S	LP	43,500-56,000	70%	67%
DRT63STTYN	NG	40,000-60,000	68%	62%

^{*}Intermittent ignition systems.




© 2018 Innovative Hearth Products

Visit us online SuperiorFireplaces.us.com







^{**}Annual Fuel Utilization Efficiency (AFUE) is the recognized U.S. rating system for the total efficiency of heating products.